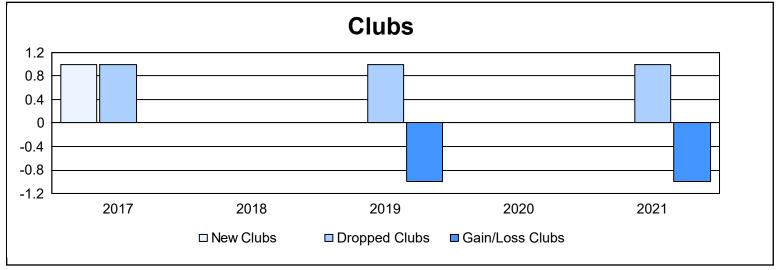
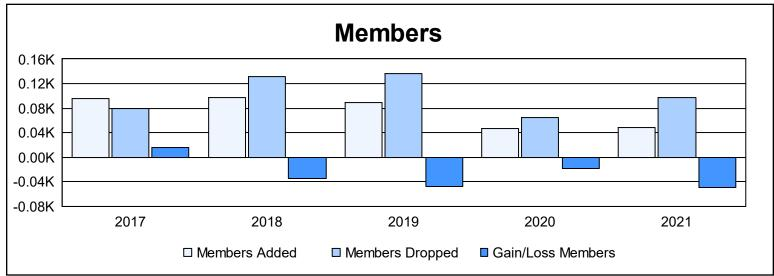
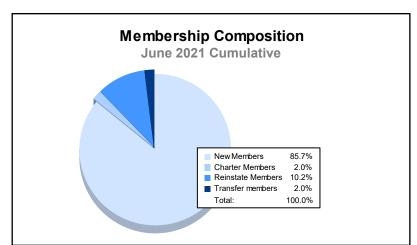
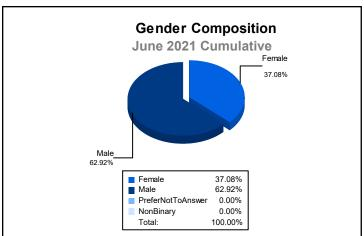
District 14 B As of June 2021 Cumulative

Year	New Clubs	Dropped Clubs	Gain/ Loss Clubs	New Members	Charter Members	Reinstate Members	Transfer Members	Total Member Added	Total Members Dropped	Gain/ Loss Members
2016-2017	1	1	0	63	20	4	8	95	80	15
2017-2018	0	0	0	87	1	5	4	97	131	-34
2018-2019	0	1	-1	81	0	2	6	89	136	-47
2019-2020	0	0	0	37	0	5	5	47	65	-18
2020-2021	0	1	-1	42	1	5	1	49	98	-49
Average	0	1	0	62	4	4	5	75	102	-27









MBR0065 Page 2 of 2 5/10/2022 2:53:52AM